# **The First 9 Months of ICHRA Report**

How customers are using the new health benefit



## Most popular employee classes

#### ▶ 1. All employees

- 2. Full-time salaried employees
- 3. Full-time employees
- 4. Salaried employees
- 5. Part-time employees
- 6. Full-time non-salaried employees
- 7. Seasonal employees

## How many classes do employers use?

Most use one class, but 5% of customers use three or more.

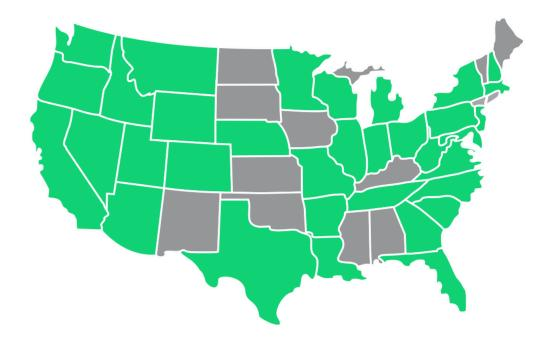




**12% of employers use ICHRA to offer** health benefits to out-of-state employees, covering 23 states.

# **Nationwide adoption**

PeopleKeep already has ICHRA customers in 38 states.





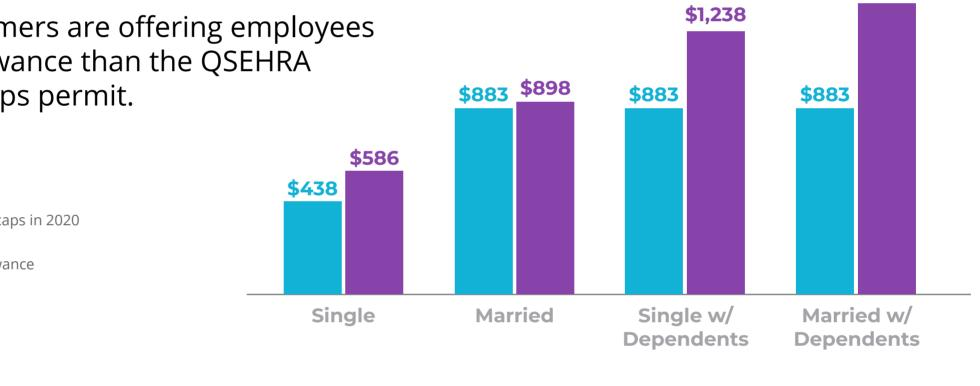
\$840.19

The overall average offered allowance

\$1,374

## **Employers are taking advantage** of no allowance caps

ICHRA customers are offering employees more in allowance than the QSEHRA allowance caps permit.

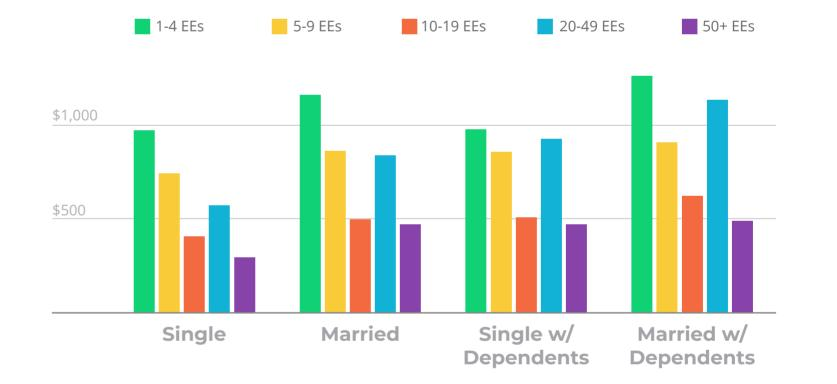


QSEHRA allowance caps in 2020



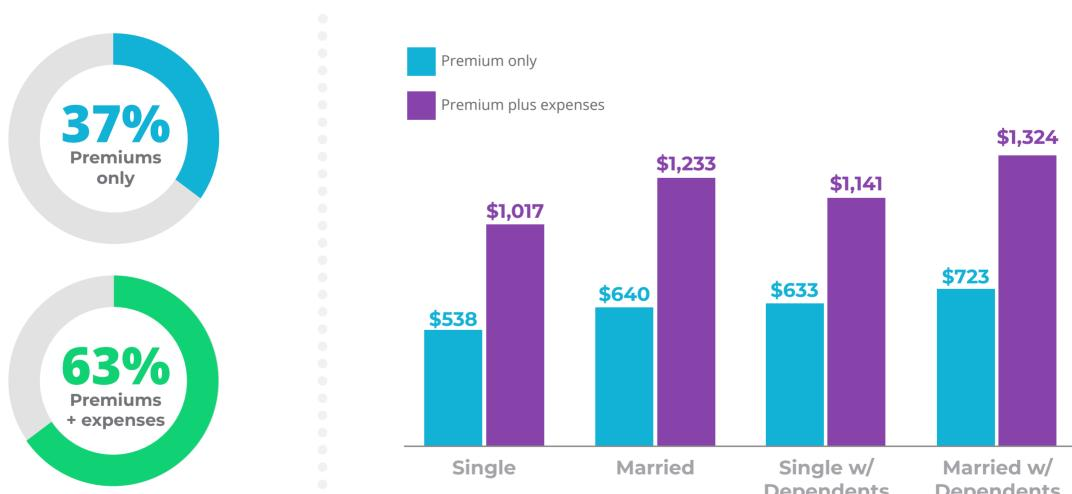
## **Company size** and allowances

The larger the company, the lower the allowance. Organizations with 1 - 4 employees offered an average of 156% more in allowances than those with 50+ employees.



## **Allowed expenses**

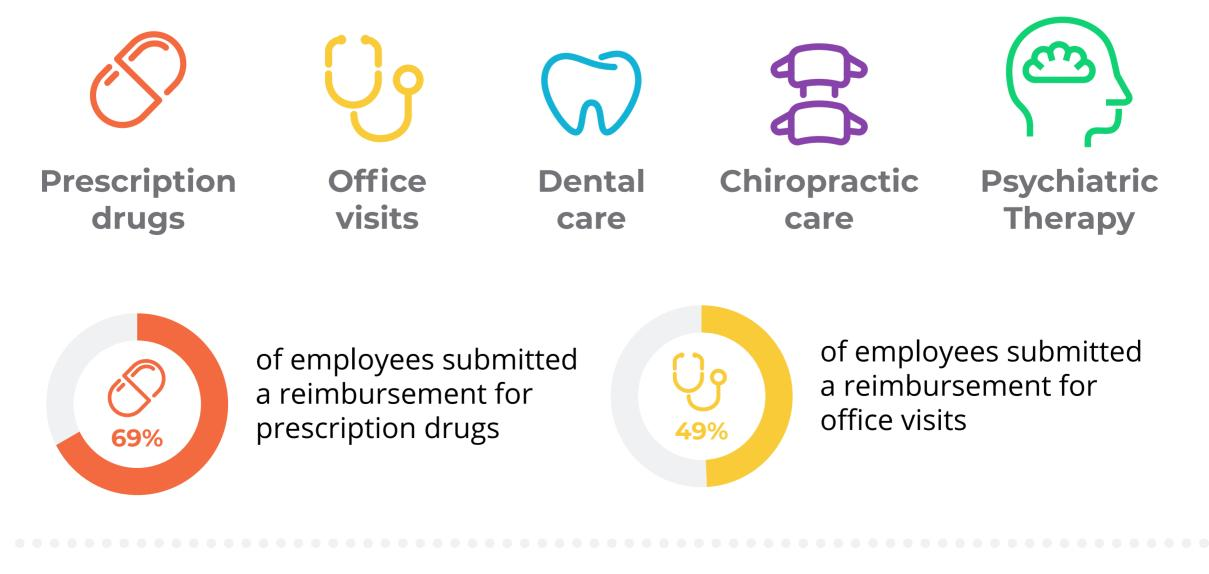
The majority of employers reimburse both premiums and out-of-pocket expenses. These employers also offer higher allowances.



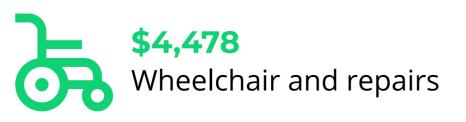
Dependents

Dependents

#### 5 most common non-premium expenses



### Most expensive expenses







For more details, see the The First 9 Months of ICHRA Report.

This infographic includes proprietary data that was collected from PeopleKeep customers and users. Copying, distributing, or repurposing this information without express permission from PeopleKeep, Inc. is not permitted.

Copyright © PeopleKeep, Inc. 2020. PeopleKeep® is a registered trademark of PeopleKeep, Inc.

Learn more at peoplekeep.com